

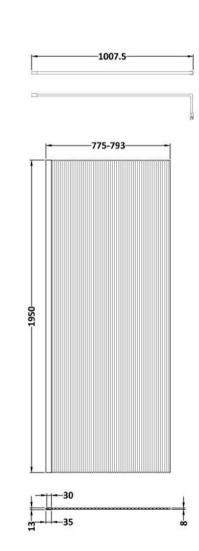
ROXOR

ENCLOSURES

Sales Code: WRFL19580

Description: 800X1950 Fluted Wetroom Screen Inc' Bar





Product Dimensions	
Height (mm):	1950
Width (mm):	800
Depth (mm):	14
Nett Weight (kg):	35.9
Packaging Dimensions	
Height (mm):	65
Width (mm):	850
Length (mm):	2010
Gross Weight (kg):	35.9
Packaging Data	
Box Colour:	Brown Cardboard Box - Printed
Box Qty:	1
Label Size:	100 x 50
Label Colour:	Not Applicable
Label Qty:	0
Outer Box Dimensions (If A	applicable)
Height (mm):	· · · · ·
Width (mm):	
Depth (mm):	
Length (mm):	
Gross Weight (kg):	
Barcode:	5056462661247
Product Details	
Country of Origin:	China
Fitting Instruction:	No
CE & UKCA:	Yes
Profile Material:	Aluminium
Profile Finish:	Polished Chrome
Adjustments (mm):	775mm-793mm
Entry Width (mm):	N/A
Swing In Dim (mm):	N/A
Swing Out Dim (mm):	N/A
Radius (mm):	Not Applicable
Glass Thickness (mm):	8
Easy Fit:	No
Easy Clean:	Yes
Handle Style:	Not Applicable
Handle Material:	Not Applicable
Enclosure Design:	Fluted
Wheel Type:	Not Applicable
Support Bar Included:	Support Bar Included
Extras:	None

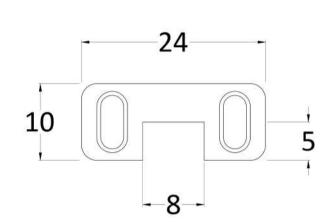
ROXOR

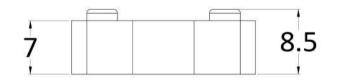
ENCLOSURES

Sales Code: WRSF017

Description: Wetroom Horseshoe Support Foot Brass







Product Dimensions	
Height (mm):	10
Width (mm):	24
Depth (mm):	9
Nett Weight (kg):	0.16
Packaging Dimensions	
Height (mm):	45
Width (mm):	30
Length (mm):	44
Gross Weight (kg):	0.16
Packaging Data	
Box Colour:	White Cardboard Box
Box Qty:	1
Label Size:	100 x 50
Label Colour:	White Label
Label Qty:	1
Outer Box Dimensions (If	f Applicable)
Height (mm):	360
Width (mm):	270
Depth (mm):	
Length (mm):	
Gross Weight (kg):	
Barcode:	5056462620701
Product Details	
Country of Origin:	China
Fitting Instruction:	No
CE & UKCA:	N/A
Profile Material:	Brass
Profile Finish:	Brushed Brass
Adjustments (mm):	N/A
Entry Width (mm):	N/A
Swing In Dim (mm):	N/A
Swing Out Dim (mm):	N/A
Radius (mm):	Not Applicable
Glass Thickness (mm):	
Easy Fit:	Not Applicable
Easy Clean:	Not Applicable
Handle Style:	Not Applicable
Handle Material:	Not Applicable
Enclosure Design:	Not Applicable
Wheel Type:	Not Applicable
Support Bar Included:	Support Bar Not Included
Extras:	None

ROXOR

ENCLOSURES

Sales Code: FIX025

Description: Wetroom Screen Support Arm Brass



Product Dimensions		
Height (mm):	15	
Width (mm):	150	
Depth (mm):	1000	
Nett Weight (kg):	0.67	
Packaging Dimensions		
Height (mm):	35	
Width (mm):	160	
Length (mm):	1020	
Gross Weight (kg):	0.7	
Packaging Data		
Box Colour:	Brown Cardboard Box	
Box Qty:	1	
Label Size:	100 x 50	
Label Colour:	White Label	
Label Qty:	1	
Outer Box Dimensions (I	f Applicable)	
Height (mm):	** /	
Width (mm):		
Depth (mm):		
Length (mm):		
Gross Weight (kg):		
Barcode:	5056462611884	
Product Details		
Country of Origin:	China	
Fitting Instruction:	No	
CE & UKCA:	N/A	
Profile Material:	Stainless Steel	
Profile Finish:	Brushed Brass	
Adjustments (mm):	N/A	
Entry Width (mm):	N/A	
Swing In Dim (mm):	N/A	
Swing Out Dim (mm):	N/A	
Radius (mm):	Not Applicable	
Glass Thickness (mm):		
Easy Fit:	Not Applicable	
Easy Clean:	Not Applicable	
Handle Style:	Not Applicable	
Handle Material:	Not Applicable	
Enclosure Design:	Not Applicable	
Wheel Type:	Not Applicable	
Support Bar Included:		
Extras:	None	