


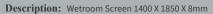
**Description:** Full Frame Wetroom Screen 1850X1400x8mm

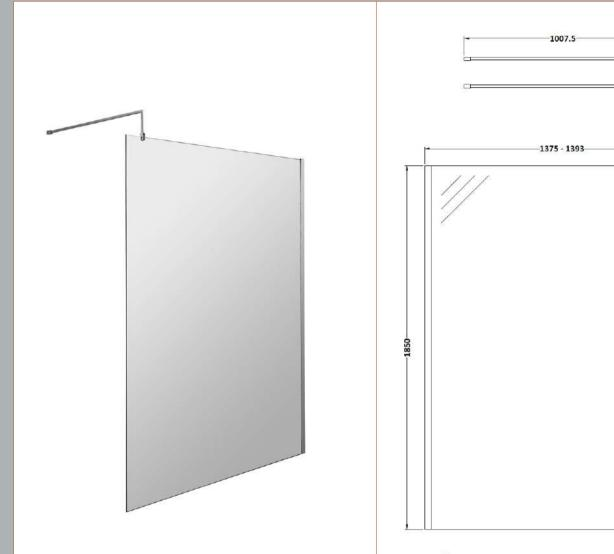


ROXOR

## ENCLOSURES

Sales Code: WRSC14





Height (mm):	1850
Width (mm):	1400
Depth (mm):	14
Nett Weight (kg):	59.5
Packaging Dimensions	
Height (mm):	60
Width (mm):	1450
Length (mm):	1920
Gross Weight (kg):	59.5
Packaging Data	
Box Colour:	Brown Cardboard Box - Printed
Box Qty:	1
Label Size:	100 x 50
Label Colour:	Not Applicable
Label Qty:	0
Outer Box Dimensions (If A	Applicable)
Height (mm):	
Width (mm):	
Depth (mm):	
Length (mm):	
Gross Weight (kg):	
Barcode:	5055275819067
Product Details	
Country of Origin:	China
Fitting Instruction:	No
CE Approval:	Yes
Profile Material:	Aluminium
Profile Finish:	Polished Chrome
Adjustments (mm):	1375mm - 1393mm
Entry Width (mm):	N/A
Swing In Dim (mm):	N/A
Swing Out Dim (mm):	N/A
Radius (mm):	Not Applicable
Glass Thickness (mm):	8
Easy Fit:	No
Easy Clean:	No
Handle Style:	Not Applicable
Handle Material:	Not Applicable
Enclosure Design:	Frameless
Wheel Type:	Not Applicable
Support Bar Included:	Support Bar Included
Extras:	None

1850

**Product Dimensions** Height (mm):



ROXOR

## ENCLOSURES

Sales Code: FIX025

**Description:** Wetroom Screen Support Arm




Product Dimensions		
Height (mm):	15	
Width (mm):	150	
Depth (mm):	1000	
Nett Weight (kg):	0.67	
Packaging Dimensions		
Height (mm):	35	
Width (mm):	160	
Length (mm):	1020	
Gross Weight (kg):	0.7	
Packaging Data		
Box Colour:	Brown Cardboard Box	
Box Qty:	1	
Label Size:	100 x 50	
Label Colour:	White Label	
Label Qty:	1	
Outer Box Dimensions (If	f Applicable)	
Height (mm):		
Width (mm):		
Depth (mm):		
Length (mm):		
Gross Weight (kg):		
Barcode:	5056462611884	
Product Details		
Country of Origin:	China	
Fitting Instruction:	No	
CE Approval:	N/A	
Profile Material:	Stainless Steel	
Profile Finish:	Brushed Brass	
Adjustments (mm):	N/A	
Entry Width (mm):	N/A	
Swing In Dim (mm):	N/A	
Swing Out Dim (mm):	N/A	
Radius (mm):	Not Applicable	
Glass Thickness (mm):		
Easy Fit:	Not Applicable	
Easy Clean:	Not Applicable	
Handle Style:	Not Applicable	
Handle Material:	Not Applicable	
Enclosure Design:	Not Applicable	
Wheel Type:	Not Applicable	
Support Bar Included:		
Extras:	None	

ROXOR

Sales Code: WRSF013

**Description:** Wetroom Wall Channel 1850mm Brass



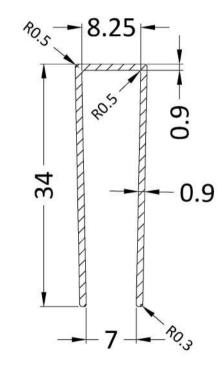
ROXOR

## ENCLOSURES

Sales Code: WRSF015UF

**Description:** 1950mm Undrilled Flat Profile





# **OVERALL LENGTH 1950mm**

Product Dimensions	
Height (mm):	1950
Width (mm):	34
Depth (mm):	13
Nett Weight (kg):	1.01
Packaging Dimensions	
Height (mm):	45
Width (mm):	185
Length (mm):	1970
Gross Weight (kg):	1.42
Packaging Data	
Box Colour:	Brown Cardboard Box
Box Qty:	1
Label Size:	50 x 100
Label Colour:	White Label
Label Qty:	1
Outer Box Dimensions (If	f Applicable)
Height (mm):	
Width (mm):	
Depth (mm):	
Length (mm):	
Gross Weight (kg):	
Barcode:	5056462618975
Product Details	
Country of Origin:	China
Fitting Instruction:	No
CE Approval:	N/A
Profile Material:	Aluminium
Profile Finish:	Brushed Brass
Adjustments (mm):	18 mm
Entry Width (mm):	N/A
Swing In Dim (mm):	N/A
Swing Out Dim (mm):	N/A
Radius (mm):	
Glass Thickness (mm):	
Easy Fit:	Not Applicable
Easy Clean:	Not Applicable
Handle Style:	Not Applicable
Handle Material:	Not Applicable
Enclosure Design:	Not Applicable
Wheel Type:	Not Applicable
Support Bar Included:	Support Bar Not Included
Extras:	None