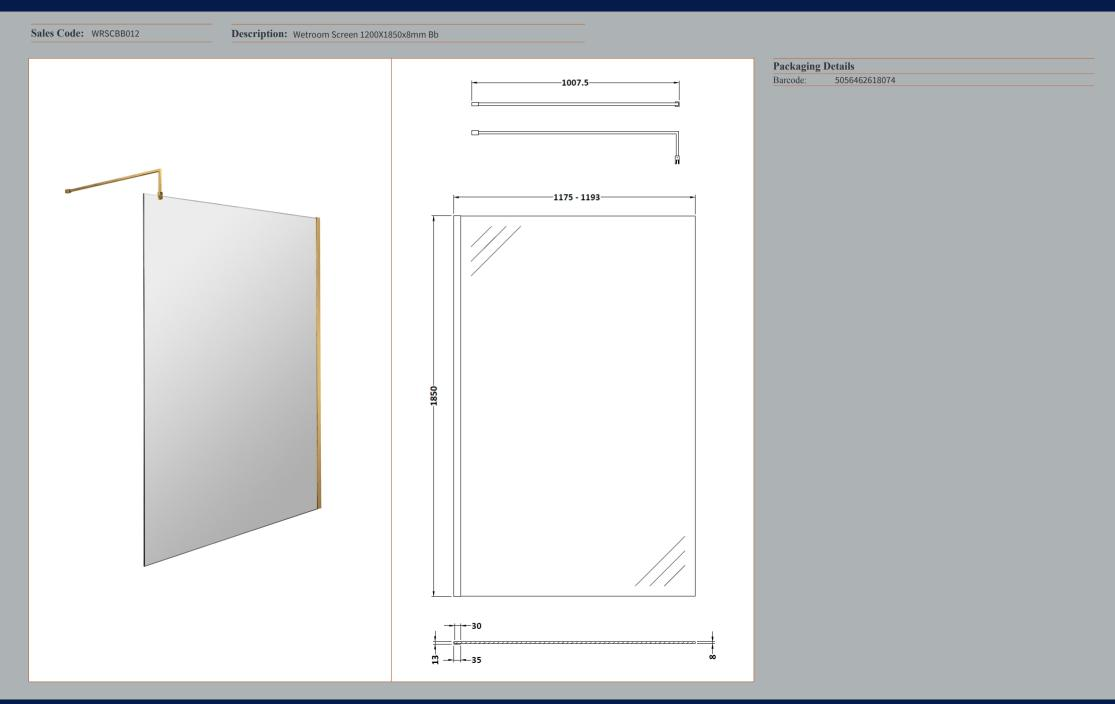
TECHNICAL DATA SHEET



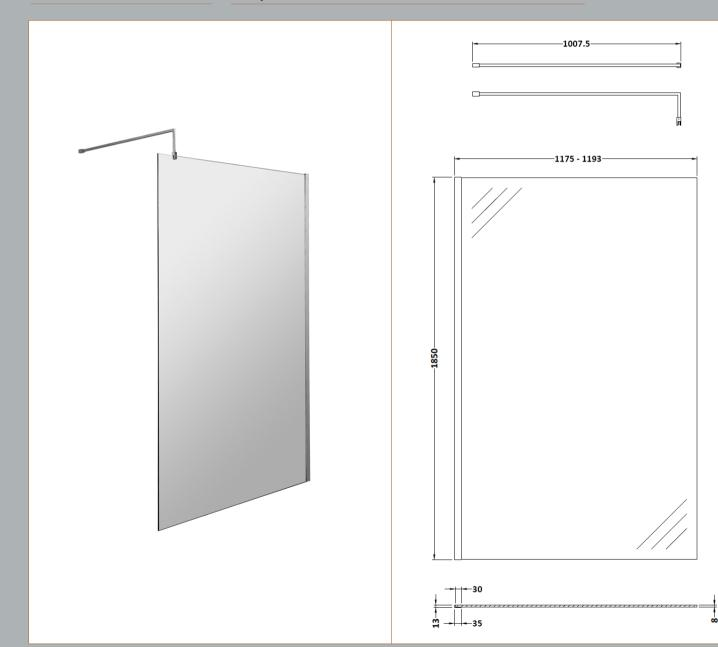


TECHNICAL DATA SHEET

ROXOR

Sales Code: WRSC12

Description: Wetroom Screen 1200 X 1850 X 8mm

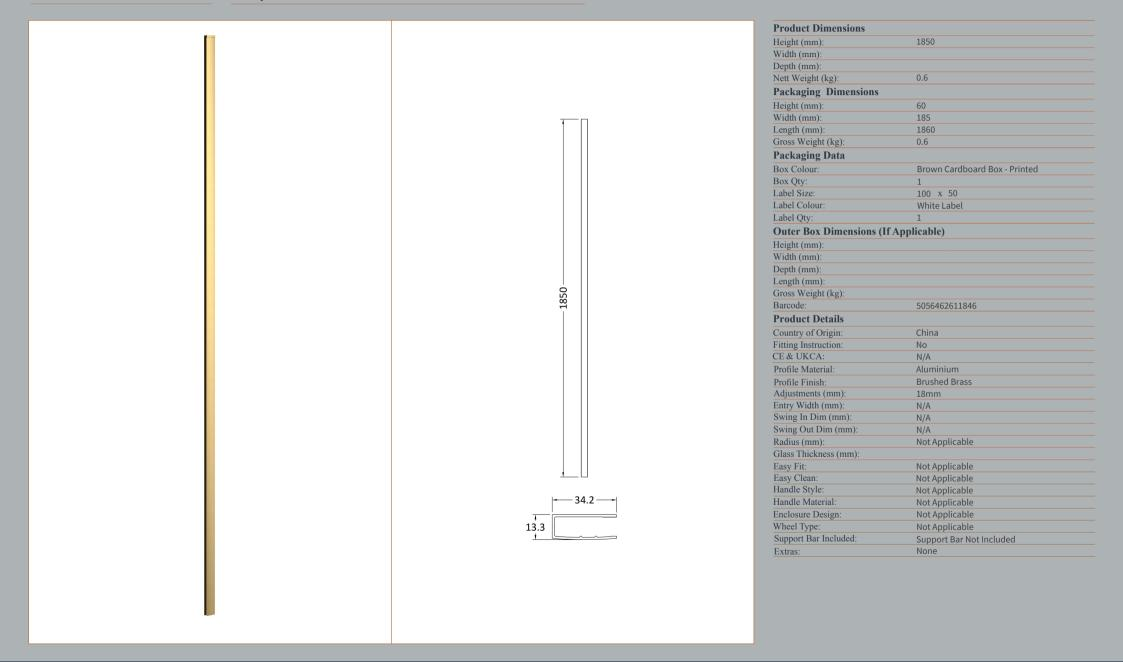


Product Dimensions		
Height (mm):	1850	
Width (mm):	1200	
Depth (mm):	14	
Nett Weight (kg):	50.5	
Packaging Dimensions		
Height (mm):	60	
Width (mm):	1250	
Length (mm):	1920	
Gross Weight (kg):	50.5	
Packaging Data		
Box Colour:	Brown Cardboard Box - Printed	
Box Qty:	1	
Label Size:	100 x 50	
Label Colour:	Not Applicable	
Label Qty:	0	
Outer Box Dimensions (If A	Applicable)	
Height (mm):		
Width (mm):		
Depth (mm):		
Length (mm):		
Gross Weight (kg):		
Barcode:	5055275819050	
Product Details		
Country of Origin:	China	
Fitting Instruction:	No	
CE & UKCA:	Yes	
Profile Material:	Aluminium	
Profile Finish:	Polished Chrome	
Adjustments (mm):	1175mm - 1193mm	
Entry Width (mm):	N/A	
Swing In Dim (mm):	N/A	
Swing Out Dim (mm):	N/A	
Radius (mm):	Not Applicable	
Glass Thickness (mm):	8	
Easy Fit:	No	
Easy Clean:	No	
Handle Style:	Not Applicable	
Handle Material:	Not Applicable	
Enclosure Design:	Frameless	
Wheel Type:	Not Applicable	
Support Bar Included:	Support Bar Included	
Extras:	None	

ROXOR

Sales Code: WRSF013

Description: 1850 Wetroom Wall Channel Brass



TECHNICAL DATA SHEET


ROXOR

1008

ENCLOSURES

Sales Code: FIX025

Description: Wetroom Screen Support Arm Brass



riett in eight (ing).	
Packaging Dimension	S
Height (mm):	35
Width (mm):	160
Length (mm):	1020
Gross Weight (kg):	0.7
Packaging Data	
Box Colour:	Brown Cardboard Box
Box Qty:	1
Label Size:	100 x 50
Label Colour:	White Label
Label Qty:	1
Outer Box Dimensions	(If Applicable)
Height (mm):	
Width (mm):	
Depth (mm):	
Length (mm):	
Gross Weight (kg):	
Barcode:	5056462611884
Product Details	
Country of Origin:	China
Fitting Instruction:	No
CE & UKCA:	N/A
Profile Material:	Stainless Steel
Profile Finish:	Brushed Brass
Adjustments (mm):	N/A
Entry Width (mm):	N/A
Swing In Dim (mm):	N/A
Swing Out Dim (mm):	N/A
Radius (mm):	Not Applicable
Glass Thickness (mm):	
Easy Fit:	Not Applicable
Easy Clean:	Not Applicable
Handle Style:	Not Applicable
Handle Material:	Not Applicable
77 I 79 I	

Enclosure Design:

Support Bar Included:

Wheel Type:

Extras:

Product Dimensions Height (mm):

Width (mm):

Depth (mm): Nett Weight (kg): 15 150

1000

0.67

Not Applicable

Not Applicable

None