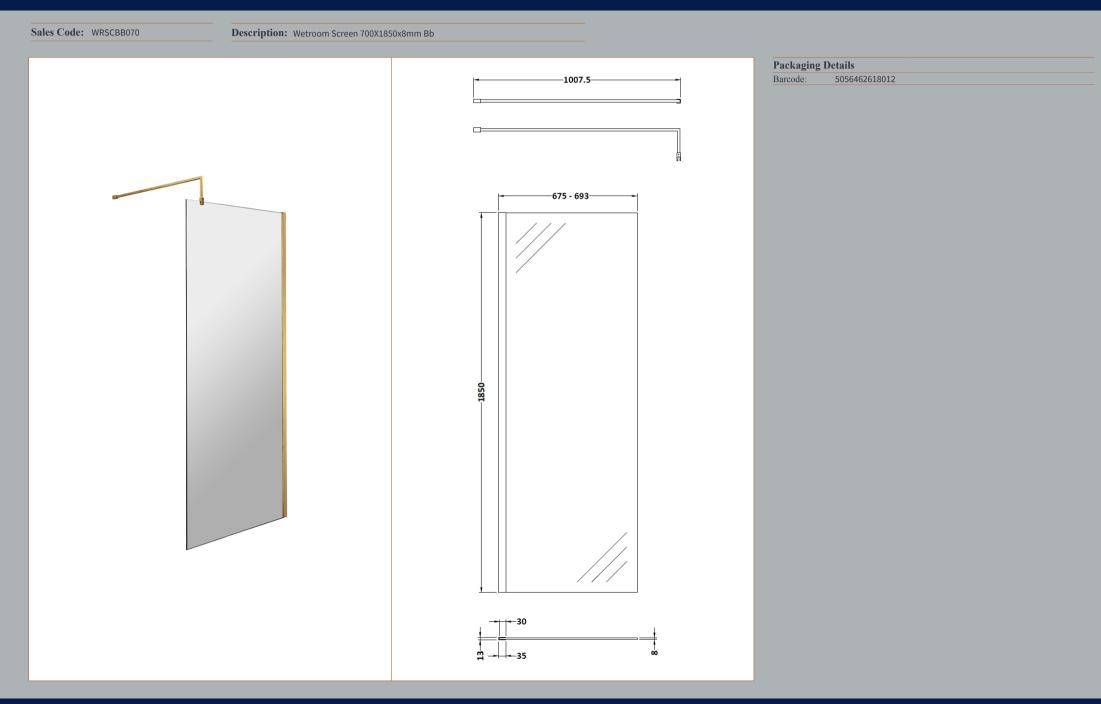
## TECHNICAL DATA SHEET





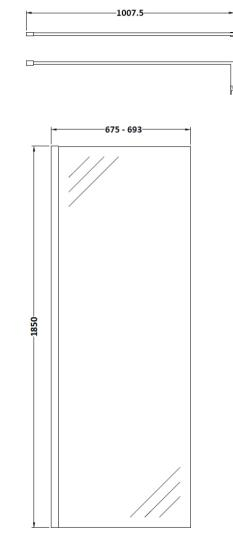
## TECHNICAL DATA SHEET

ROXOR

Sales Code: WRSC070

Description: Wetroom Screen 700 X 1850 X 8mm





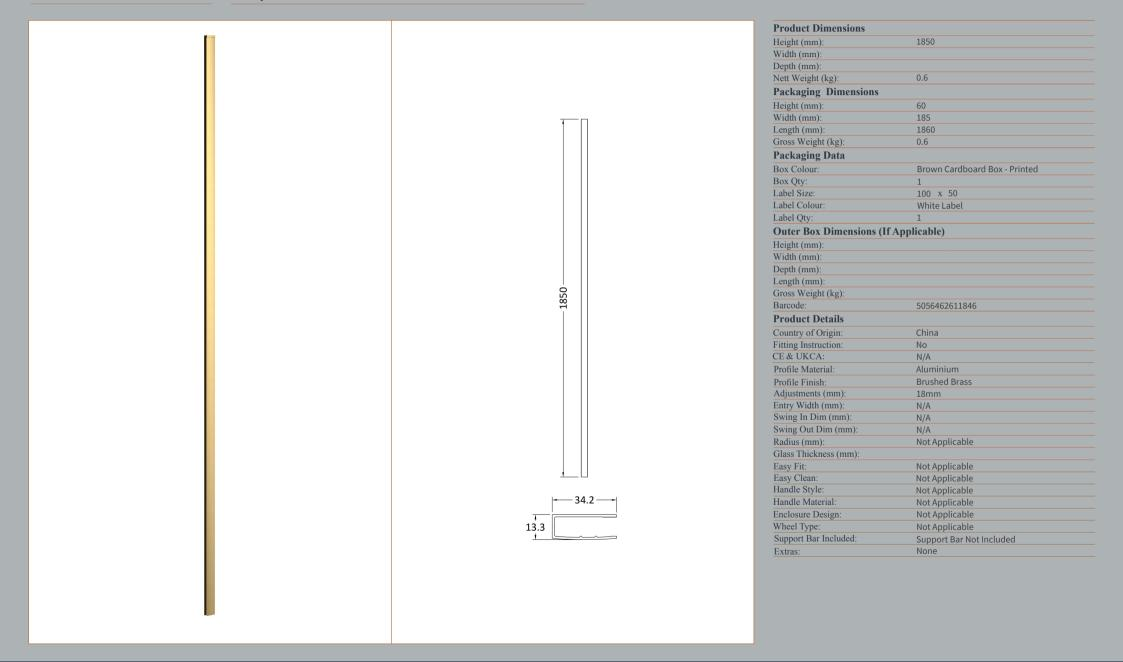


Product Dimensions Height (mm):	1850
Width (mm):	700
Depth (mm):	14
Nett Weight (kg):	29.5
Packaging Dimensions	23.3
0 0	60
Height (mm): Width (mm):	750
Length (mm):	1920
Gross Weight (kg):	29.5
	23.3
Packaging Data	
Box Colour:	Brown Cardboard Box - Printed
Box Qty:	1
Label Size:	100 x 50
Label Colour:	Not Applicable
Label Qty:	0
Outer Box Dimensions (If A	Applicable)
Height (mm):	
Width (mm):	
Depth (mm):	
Length (mm):	
Gross Weight (kg):	
Barcode:	5055275819005
Product Details	
Country of Origin:	China
Fitting Instruction:	No
CE & UKCA:	Yes
Profile Material:	Aluminium
Profile Finish:	Polished Chrome
Adjustments (mm):	675mm - 693mm
Entry Width (mm):	N/A
Swing In Dim (mm):	N/A
Swing Out Dim (mm):	N/A
Radius (mm):	Not Applicable
Glass Thickness (mm):	8
Easy Fit:	No
Easy Clean:	No
Handle Style:	Not Applicable
Handle Material:	Not Applicable
Enclosure Design:	Frameless
Wheel Type:	Not Applicable
Support Bar Included:	Support Bar Included
Extras:	None

ROXOR

Sales Code: WRSF013

**Description:** 1850 Wetroom Wall Channel Brass



## TECHNICAL DATA SHEET


ROXOR

1008

## ENCLOSURES

Sales Code: FIX025

**Description:** Wetroom Screen Support Arm Brass



riett in eight (ing).	
Packaging Dimension	S
Height (mm):	35
Width (mm):	160
Length (mm):	1020
Gross Weight (kg):	0.7
Packaging Data	
Box Colour:	Brown Cardboard Box
Box Qty:	1
Label Size:	100 x 50
Label Colour:	White Label
Label Qty:	1
<b>Outer Box Dimensions</b>	(If Applicable)
Height (mm):	
Width (mm):	
Depth (mm):	
Length (mm):	
Gross Weight (kg):	
Barcode:	5056462611884
Product Details	
Country of Origin:	China
Fitting Instruction:	No
CE & UKCA:	N/A
Profile Material:	Stainless Steel
Profile Finish:	Brushed Brass
Adjustments (mm):	N/A
Entry Width (mm):	N/A
Swing In Dim (mm):	N/A
Swing Out Dim (mm):	N/A
Radius (mm):	Not Applicable
Glass Thickness (mm):	
Easy Fit:	Not Applicable
Easy Clean:	Not Applicable
Handle Style:	Not Applicable
Handle Material:	Not Applicable
77 I 79 I	

Enclosure Design:

Support Bar Included:

Wheel Type:

Extras:

Product Dimensions Height (mm):

Width (mm):

Depth (mm): Nett Weight (kg): 15 150

1000

0.67

Not Applicable

Not Applicable

None