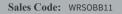

TECHNICAL DATA SHEET





Description: 1100 Wetroom Screen Outer Frame 1950X8mm



TECHNICAL DATA SHEET

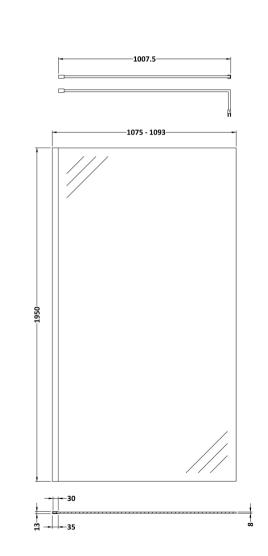
ROXOR

ENCLOSURES

Sales Code: WRSB1100

Description: 1100X1950 Wetroom Screen Inc Support Bar



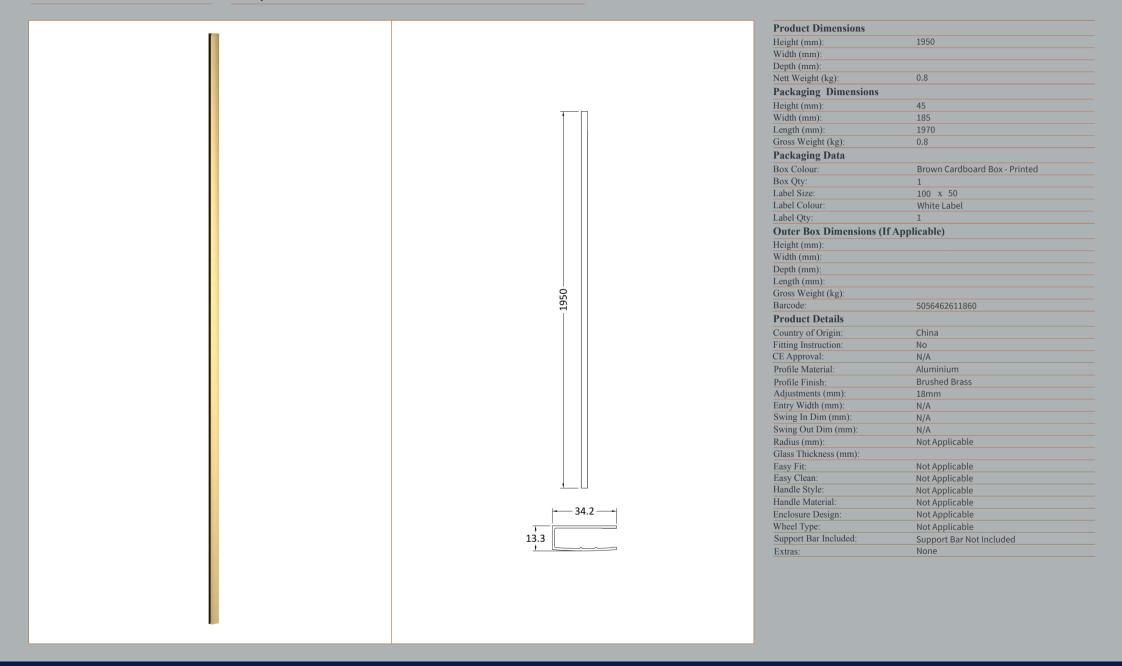


Product Dimensions		
Height (mm):	1950	
Width (mm):	1100	
Depth (mm):	14	
Nett Weight (kg):	48.8	
Packaging Dimensions		
Height (mm):	2070	
Width (mm):	1150	
Length (mm):	60	
Gross Weight (kg):	48.8	
Packaging Data		
Box Colour:	Brown Cardboard Box - Printed	
Box Qty:	1	
Label Size:	100 x 50	
Label Colour:	Not Applicable	
Label Qty:	0	
Outer Box Dimensions (If	f Applicable)	
Height (mm):		
Width (mm):		
Depth (mm):		
Length (mm):		
Gross Weight (kg):		
Barcode:	5055275871157	
Product Details		
Country of Origin:	China	
Fitting Instruction:	No	
CE Approval:	Yes	
Profile Material:	Aluminium	
Profile Finish:	Polished Chrome	
Adjustments (mm):	1075mm-1093mm	
Entry Width (mm):	N/A	
Swing In Dim (mm):	N/A	
Swing Out Dim (mm):	N/A	
Radius (mm):	Not Applicable	
Glass Thickness (mm):	8	
Easy Fit:	No	
Easy Clean:	Yes	
Handle Style:	Not Applicable	
Handle Material:	Not Applicable	
Enclosure Design:	Frameless	
Wheel Type:	Not Applicable	
Support Bar Included:	Support Bar Included	
Extras:	None	

ROXOR

Sales Code: WRSF015

Description: Wetroom Wall Channel 1950mm Brass



ROXOR

Sales Code: WRSF015U

Description: 1950mm W/R Decorative Profile Undrilled

		Product Dimensions	
		Height (mm):	1950
		Width (mm):	34
		Depth (mm):	13
		Nett Weight (kg):	0.8
		Packaging Dimensions	
		Height (mm):	45
	<u>₹</u>	Width (mm):	185
		Length (mm):	1970
		Gross Weight (kg):	0.8
		Packaging Data	
		Box Colour:	Brown Cardboard Box
		Box Qty:	1
		Label Size:	50 x 100
		Label Colour:	White Label
		Label Qty:	1
		Outer Box Dimensions (I	r Applicable)
		Height (mm):	
		Width (mm):	
		Depth (mm):	
		Length (mm):	
	1950	Gross Weight (kg):	
		Barcode:	5056462644868
		Product Details	
		Country of Origin:	China
		Fitting Instruction:	No
		CE Approval:	N/A
		Profile Material:	Aluminium
		Profile Finish:	Brushed Brass
		Adjustments (mm):	18 mm
		Entry Width (mm):	N/A
		Swing In Dim (mm):	N/A
		Swing Out Dim (mm):	N/A
		Radius (mm):	
		Glass Thickness (mm):	
		Easy Fit:	Not Applicable
		Easy Clean:	Not Applicable
		Handle Style:	Not Applicable
	24.2	Handle Material:	Not Applicable
		Enclosure Design:	Not Applicable
		Wheel Type:	Not Applicable
	13.3	Support Bar Included:	Support Bar Not Included
		Extras:	None

TECHNICAL DATA SHEET


ROXOR

2

ENCLOSURES

Sales Code: FIX025

Description: Wetroom Screen Support Arm



Product Dimensions		
Height (mm):	15	
Width (mm):	150	
Depth (mm):	1000	
Nett Weight (kg):	0.67	
Packaging Dimensions		
Height (mm):	35	
Width (mm):	160	
Length (mm):	1020	
Gross Weight (kg):	0.7	
Packaging Data		
Box Colour:	Brown Cardboard Box	
Box Qty:	1	
Label Size:	100 x 50	
Label Colour:	White Label	
Label Qty:	1	
Outer Box Dimensions (If A	Applicable)	
Height (mm):		
Width (mm):		
Depth (mm):		
Length (mm):		
Gross Weight (kg):		
Barcode:	5056462611884	
Product Details		
Country of Origin:	China	
Fitting Instruction:	No	
CE Approval:	N/A	
Profile Material:	Stainless Steel	
Profile Finish:	Brushed Brass	
Adjustments (mm):	N/A	
Entry Width (mm):	N/A	
Swing In Dim (mm):	N/A	
Swing Out Dim (mm):	N/A	
Radius (mm):	Not Applicable	
Glass Thickness (mm):		
Easy Fit:	Not Applicable	
Easy Clean:	Not Applicable	
Handle Style:	Not Applicable	
Handle Material:	Not Applicable	
Enclosure Design:	Not Applicable	
Wheel Type:	Not Applicable	
Support Bar Included:		
Extras:	None	